

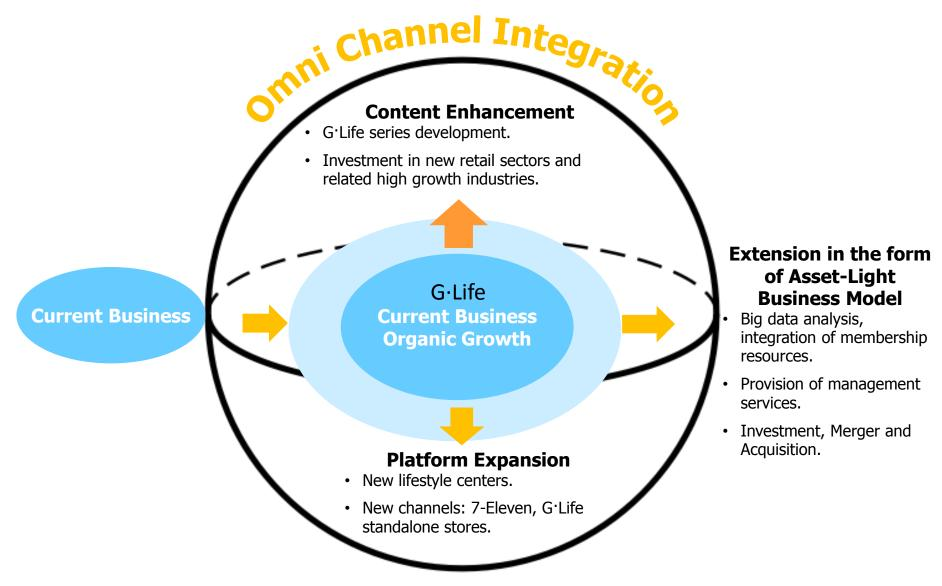
#### **Overview**



- Improve operation quality and know-how and enrich merchandise and service offerings.
- SSSG was 3.4% while GSP and revenue \$\iiits\$ 5.1% and 5.4%, respectively.
- ▶ EBIT and EBITDA 11.8% and 10.6%, reaching RMB1.65B and RMB2.1B, respectively.
- Profit attributable to shareholders and EPS 213.0% and 212.7% reaching RMB1.3B and RMB0.76, respectively.
- Focus on strategic development and layout in health and medical care, children and education as well as consumption upgrade.
- Continue to work on an interactive retail platform and the extension to assetlight business model.

## **Our Business Strategy**







# Enhancement and Asset-Light Business Model as Extension

G-LEARNING

G•CAR G•BEAUTY

G-TAKAYA

**金鷹世界** 


G. HEALTH

G+TAKAYA

G-PET

#### **Layout in G'Health**

- Featuring women and children specialists, positioning to provide highquality medical services, covering baby birth, health and development, treatment, rehabilitation therapy and other medical services.
- First project a high-quality women and children's outpatient center at Nanjing Xinjiekou to open at the end of 2018, includes an international medical cosmetology institution and the largest postpartum nursing care center in Eastern China.
- Second project a healthcare center at Golden Eagle World to open at the end of 2019, will include a high-end hospital specialising in women and children, medical beauty, professional postpartum care, dental care, otolaryngology and rehabilitation, etc..











#### Layout in G'Education



Newly invest and cooperate with Whittle School & Studios, a world school providing top-notch K-12 education.



- The first two campuses are scheduled to open in fall 2019 simultaneously in Shenzhen and Washington D.C.
- Nanjing campus is scheduled to open in fall 2020.
- A robust rollout plan for retail site studios throughout our retail stores.





Brand launch event in Shenzhen and Washington D.C.

#### **Layout in New Channel**





#### 7-ELEVEN

- We have been granted the franchise right of 7-Eleven in Jiangsu Province by Seven-Eleven (China) for a term of 20 years.
- Sharing 7-Eleven supply chain, IT and membership system, to provide more efficient convenient services to our customers.
- The first batch of stores will open in the 2Q of 2018 in Nanjing City.









# Merchandise Upgrade, New Contents and Channel Investment





- Focuses on investment and development of 3 major service contents which are health and medical care, children and education and consumption upgrade.
- Existing customer resources are integrated to create mutual promotion and growth of both the contents and the retail platform.













- Systematically organised consumer contents
  - Classified by population and target customer segments.

G-BEAUTY

- Personalised experience setting Create social interaction, experience sharing.
- Flexible operational model Organic growth, platform expansion.
- Foot traffic conversion
   Attract foot traffic and convert into consumption.







G· ·

## **Output and Integration of Core Assets**



#### **Retail management capability output**

- Xi'an Qujiang Store is the first managed store under the asset-light business model, achieved satisfactory performance in 2017.
- The Group will speed up the development of its asset-light business model.



#### Front-end industry chain development

- With consumption data collected from over 2.9M middle-class families, the Group is planning to integrate these high quality membership database with its strategic partners', to further enhance the Group's execution capabilities.
- Through "big data" analysis, the Group is able to offer more precise well-valued products and services to elevate customer shopping experience.



#### **Back-end industry chain integration**

- Taking advantage of the Group's customer base and merchandise resources, these controllable merchandise has extended the Group's value chain and generated higher returns.
- The Group's controllable merchandise will gradually expand outside Golden Eagle's chain network, to further solidify the Group's long-term competitiveness.



## **New Content Rapid Growth With Us**

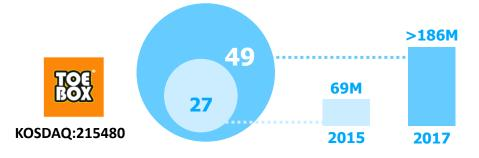
















# **Seek Strategic Cooperation with New Contents and Channels**



Seeking new contents, channels, formats and ideas worldwide to further enhance our operation quality and service offerings to help us build our interactive retail platform and extend into asset-light business model.





# **Newly Opened Stores**

G-LEARNING

G.CAR

G•TAKAYA

G-BEAUTY

**金鷹世界** 

G. HEALTH

G+TAKAYA

G-PET

G-BABY

G-TAKAYA G-ART

## **Newly Opened Stores**



	<b>Suzhou Gaoxin Lifestyle Center</b>	Nanjing Xianlin Hubin Tiandi Zone B
	Reopened in the CBD of Suzhou with GFA 12 times larger.	Next to Zone A, a mature operation for years, coupled with open-air park and sunken square around the lake.
Location	Suzhou Hi-Tech District Opposite to the Suzhou Amusement Land	Nanjing Qixia District, central business district of Xianlin University City
Transportation	Directly connected to Metro Line 1 and Line 3	Access to Metro Line 2
GFA	176,764 square meters	168,900 square meters
Function	Lifestyle center format with G · Mart, G · Takaya, cinema, kids and education, F&B and fitness.	Lifestyle center format with G · Mart, G · Takaya, G · Beauty, cinema, kids and education, F&B and fitness.
Opening date	January 2017	November 2017





# Newly Opened Stores - Golden Eagle World



On 18 November 2017, our new comprehensive lifestyle flagship, Nanjing Golden Eagle World, grandly opened.

- 500,000 square meters, a new commercial landmark in eastern China and nationwide.
- Three artistic atriums and 5,000 shop-level, commercial parking spaces.
- 400+ international fashion and lifestyle brands, with some of these brands making their debut in Nanjing.







# Newly Opened Stores - Golden Eagle World (Cont'd)















## **Newly Opened Stores** (Cont'd)



#### **Yangzhou Golden Eagle New City Center**

Together with the Group's 2 other mature stores in Yangzhou to bring forth a new retail landscape.

Location

Yangzhou Jiangdu District. the intersection of Wenchang East Road and Longchuan South Road

**GFA** 

153,560 square meters

**Function** 

Lifestyle center format with  $G \cdot Mart$ ,  $G \cdot Takaya$ ,  $G \cdot Beauty$ , cinema, kids and education, F&B and fitness.

**Opening date** 

December 2017











# Organic Growth & Operation Optimisation

G-LEARNING

G.CAR

G.TAKAYA

G-BEAUTY

**金鷹世界** 

G-HEALTH

G+TAKAYA

G.TAKAYA G.ART

G-PET

#### **Organic Growth**



## Highlights in 2017





2016 108.3M 2017 132.7M





2016 RMB16,399.3M 2017 RMB17,232.3M





2016 RMB2,890.9M 2017 RMB3,107.3M



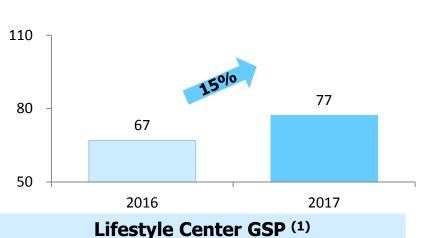


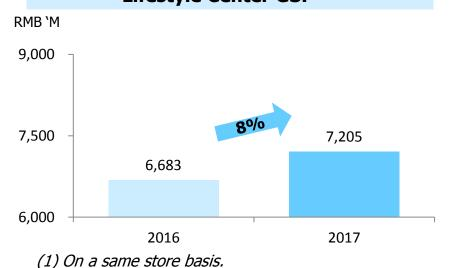
(1) According to year-on-year analysis of data collected from the Group's chain stores with foot traffic statistics system installed.

#### Organic Growth (Cont'd)

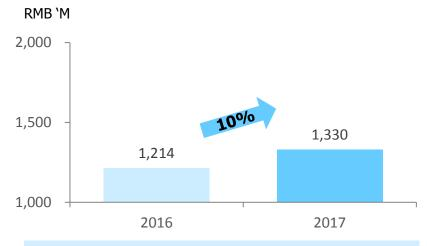




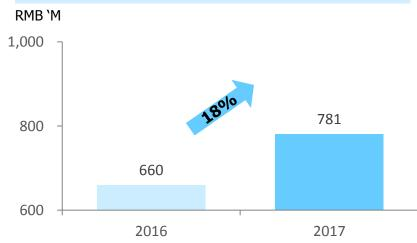




#### Lifestyle Center Gross Profit (1)



#### Lifestyle Center EBIT (1)



#### **Creative Marketing Events**



#### Unified large-scale creative marketing events



**Golden Eagle 21th Anniversary** (5 days)

2016 RMB297.0M

2017 RMB351.0M

yoy 17.8%





VIP Day (3 days) 2016 RMB148.3M 2017 RMB168.1M





**Black Friday** (3 days) 2016 RMB212.6M 2017 RMB234.3M













Social Gift Card achieved RMB12.1M sales during Black Friday

## **Creative Marketing Events (Cont'd)**



Rich variety of store opening activities to attract middle-class families and young people.












#### **Portfolio of Controllable Merchandise**



## Strengthen supply chain management, focus on well-valued specialty merchandise.

- 5 new well-valued private label merchandise were launched in 2017, nearly 90 SKU, all with 80% inseason sales.
- Continue to enrich and enlarge the controllable merchandise portfolio.









## **Continue to Develop G'Life Series**



Grasp the changes in trends to attract middle-class families and customers

pursuing high quality of lifestyle.

 11 new G'Life series stores were launched in 2017 in our lifestyle centers, includes:

- 4 G·MART premium supermarkets;
- > 3 G·TAKAYA boutique bookstores;
- > 3 G'BEAUTY beauty variety stores; and
- ➤ 1 G·PET comprehensive pet service and care center.
- Will explore G'Life standalone stores in the near future.



2016 RMB564.7M 2017 RMB662.3M yoy 17.3%





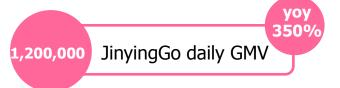




### **Omni Channel Development**



Closed loop O2O marketing, supported by social attributes that highlight exquisite seasonal products and convenient services to cultivate customer loyalty.



230,000 JinyingGo daily PV

32,000 JinyingGo daily UV











## **Store Expansion Plan** G-LEARNING **金屬世界** G.CAR G-BABY G-BEAUTY G-HEALTH G-PET G.TAKAYA G.ART G·TAKAYA

G-TAKAYA

## **Upcoming New Stores**



	Upcoming new store GFA (sq.m.)	Owned / Leased	2019	2020 and onwards
1	Xuzhou Additional, Jiangsu @	Leased	110,000	
2	Changzhou 3, Jiangsu	Leased	60,000	
3	Danyang Additional, Jiangsu @	Leased	58,100	
4	Jiangdu Phase II , Yangzhou @	Owned	216,000	
5	Changchun, Jilin @	Owned		263,750
	Total	707,850	444,100	263,750
	% GFA Increase	2,498,954 * (as at 31 Dec 2017)	17.8%	9.0%
	% of Owned Properties (GFA)		60.8%	64.1%
	% of Owned Properties and Properties Leased from Related Parties (GFA)		93.4%	93.9%
	Estimated Max Capex. (RMB)			<b>llion each year</b> for PUD for sale)

<sup>@</sup> In the format of comprehensive lifestyle center.

<sup>\*</sup> Excludes Jiahong and Lianyungang Supermarkets and Changzhou and Yancheng Aquariums, with total GFA of 24,300 sq.m..

#### **Our Future Network**







## **Financial Highlights**



Year ended 31 December (RMB 'M)	2017	2016	(+/-)
Gross Sales Proceeds (GSP) Concessionaire Sales Direct Sales Rental Income Sales of Properties Others	17,232.3	16,399.3	+5.1%
	14,023.2	13,454.8	+4.2%
	2,236.7	2,071.9	+8.0%
	531.1	329.7	+61.1%
	331.8	417.7	-20.6%
	109.5	125.2	-12.5%
Gross Profit Other Operating Income Operating Expenses	3,107.3	2,890.9	+7.5%
	365.3	312.2	+17.0%
	1,823.3	1,727.6	+5.5%
EBITDA	1,649.3	1,475.5	+11.8%
	2,056.6	1,860.3	+10.6%
Profit Attributable to Shareholders	1,278.1	408.4	+213.0%
EPS – Basic (RMB)	0.763	0.244	+212.7%

## **EBITDA Analysis**



Year ended 31 December (RMB 'M)	2017	2016	(+/-)	(+/-)
Total EBITDA	2,056.6	1,860.3	+196.3	+10.6%
Retail EBITDA	1,970.0	1,740.7	+229.3	+13.2%
- Existing Stores Opened before 2016 * Increase in Gross Profit * Disciplined Cost Control			+188.8 +133.0 +28.3	+10.8%
- New Stores Opened in 2016 & 2017 * Increase in Gross Profit * Effective Cost Control			+40.5 +90.4 -78.4	+318.9%
Others	86.6	119.6	-33.0	-27.6%

## EBITDA Analysis (Cont'd)



Year ended 31 December (RMB 'M)	2017	2016	(+/-)	(+/-)
Total Operating Expenses Retail Operating Expenses	1,415.9 1,353.0	1,342.9 1,302.9	+73.0 +50.1	+5.4% +3.9%
- Existing Stores Opened before 2016	1,245.9	1,274.2	-28.3	-2.2%
- New Stores Opened in 2016 & 2017	107.1	28.7	+78.4	+273.2%
Others	62.9	40.0	+22.9	+57.3%

## **Margin Analysis**



<i>Year ended 31 December</i> (%)	2017	2016	(+/- ) % points
Gross Margin	21.0%	20.5%	+0.5
Combined Margin from Concessionaire Sales and Merchandise Sales	17.4%	17.8%	-0.4
Sale of Properties	31.4%	27.9%	+3.5

#### **Financial Position**



	As at 31 Dec 2017	As at 31 Dec 2016
RMB 'M	31 300 2017	51 DCC 2010
Total Assets	25,031.8	21,893.4
Total Liabilities	18,851.0	16,846.3
Net Assets	6,180.8	5,047.1
Cash and Near Cash	(note 3) 5,604.7	5,611.8
Total Borrowings	8,745.0	9,428.1
Short-Term Bank Loans	-	90.0
3-Year Syndicated Loan	4,799.8	5,242.7
3-Year PRC Medium-Term Notes	1,493.9	1,492.7
10-Year Senior Notes	2,451.3	2,602.7
Net Debts	(3,140.3)	(3,816.3)
Gearing Ratio (note 2)	34.9%	43.1%

Note 1: Cash and near cash represents bank balances and cash and various short-term bank related deposits, including investments in interest bearing instruments, structured bank deposits and restricted cash

Note 2: *Gearing ratio = total borrowings / total assets* 

Note 3: Adjusted for trade payables amounted to RMB1,340.2M paid in early January 2018

## **Cash Flow Statement**



Year ended 31 December (RMB 'M)	2017	2016
Net cash generated from operating activities	(note) 1,795.9	1,436.2
<ul> <li>Operating cash flows before working capital movements</li> <li>Increase in deposits and prepayments from pre-sale of properties</li> </ul>	2,032.6 891.0	1,842.9 144.7
<ul><li>- (Increase) decrease in inventories</li><li>- Increase (decrease) in deferred revenue</li></ul>	(810.6) 96.8	59.8 (12.3)
Net cash generated from (used in) investing activities	2,508.1	(2,230.5)
- Capex for the year - Change in short-term bank related deposits	(962.1) 3,427.9	(447.5) (2,471.9)
Net cash used in financing activities	(903.4)	(378.6)
- (Decrease) increase in net bank and other borrowings	(276.8)	534.3
- Dividends paid to owners of the Company	(264.2)	(467.0)
- Repurchase of own shares	(13.1)	(93.8)
Net increase (decrease) in cash and cash equivalents	3,400.6 (note)	(1,172.9)

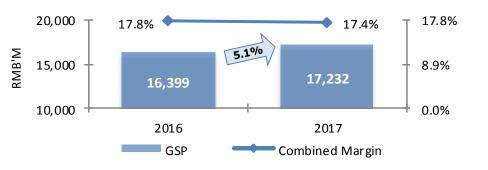
Note: Adjusted for trade payables amounted to RMB 1,340.2M paid in early January 2018.

#### **Growth and Profitability**



#### **GSP & Combined Margin**

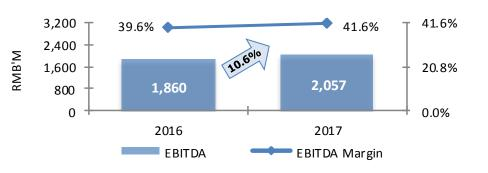
#### Revenue

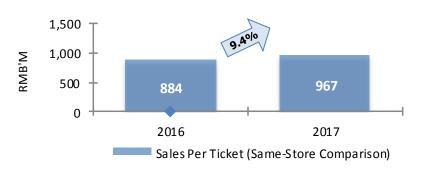




#### **EBITDA**

#### **Sales Per Ticket (Same-Store Comparison)**

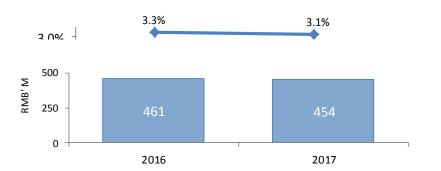




## **Stable Expense Ratio**

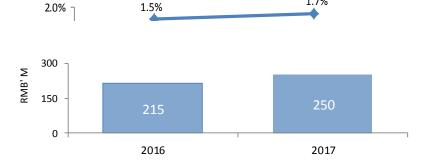




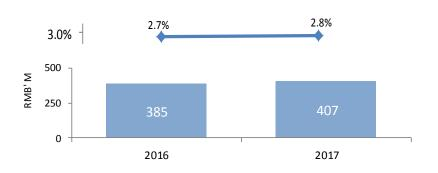


#### **Rental Expense**

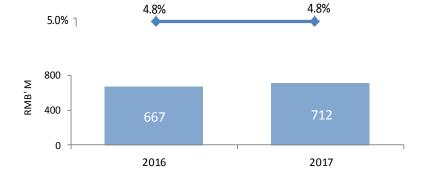
1.7%



#### **Depreciation and Amortisation**



#### **Other Operating Expenses**





Incorporated in the Cayman Islands with limited liability Stock Code: 3308

## **Business Review**



## **Growing Presence in the PRC**



- ▶ The Group's total GFA as of 31 Dec 2017 amounted to 2,498,954 square meters.
- Of the 32 stores in operation, 15 stores are lifestyle centers.

Suzhou Lifestyle Center Nanjing # Xianlin Hubin Tiandi Zone B Nanjing Golden Eagle World  Suzhou Lifestyle Center Nanjing # Golden Eagle World  Suzhou Lifestyle Center Suzhou Lifestyle Center Nantong Renmin Road Store  Suzhou Lifestyle Center Suzhou People Square Store Kunning Nanya Store (suspended in Aug 2015)  Yancheng Julonghu Lifestyle Center Nantong Renmin Road Store  Nantong Renmin Road Store  Suzhou Liyang Store Xuzhou People Square Store (suspended in Dec 2015)  Kunning Nanya Store (suspended in Aug 2015)  Yancheng Outlet Store  Store (partially suspended in May 2017)  Yancheng Outlet Store  Store (partially suspended in May 2017)  Yancheng Outlet Store  Store (partially suspended in May 2017)  Store (suspended in May 2017)  Yancheng Outlet Store  Store (suspended in May 2017)  Store (suspended in May 2017)  Yancheng Outlet Store (partially suspended in May 2017)  Store (suspended in May 2015)	uai'an core ancheng festyle enter	Store Yand Lifes	Kunming Lifestyle Centre Nanjing Zhujiang Store	Xi'an Gaoxin Store Taizhou Store	Xi'an Guomao Store (closed in Oct 2010)		Xuzhou Store	u <b>zhou</b> t <b>ore</b> (closed Feb 2013)	Yangzhou Sto	• Nantong Store	Nanjing * Xinjiekou Store
Suzhou Lifestyle Center Nanjing # Xianlin Hubin Tiandi Zone B Nanjing Golden Eagle World  Suzhou Lifestyle Center  Danyang Lifestyle Center Xinjiekou Lifestyle Center Xinjiekou Lifestyle Center Xinjiekou Lifestyle Center Xinjiekou Lifestyle Center Xuzhou People Square Store Xuzhou People Square Store Xuzhou People Square Store (suspended in Dec 2015) Changzhou Jiahong Store (partially suspended in May 2015) Yancheng Outlet Store (partially suspended in May 2017) Yancheng Outlet Store (suspended in May 2015)	2008	20	2007	2006	2005	20	200	2002	2001 2	2000	1996 -
Lifestyle Center Center Nanjing # Xianlin Hubin Tiandi Zone B Nanjing Golden Eagle World  Center  Center  Center  Center  Xinjiekou Lifestyle Center  Xinjiekou Lifestyle Center  Xinjiekou Lifestyle Center  Xuzhou People Square Store (suspended in Dec 2015)  Changzhou Jiahong Store (partially suspended in May 2015)  Yancheng Julonghu Lifestyle Center  Nantong World  Nantong Renmin Road Store  (suspended in May 2015)  Changzhou Jiahong Store (partially suspended in May 2017)  Store (suspended in May 2015)  Yancheng Outlet Store (suspended in May 2015)  Xi'an Xiaozhai	2009	)	2010	2011	.2	3 2	4 2013	2014	2015	2016	2017
Yangzhou Wuhu Store Store (suspended in New City Dec 2015) Store (suspended Anhui Huaibei	Yangzhou Jinghua Store Shanghai Store Nanjing Hanzhong Store Nanjing # Xianlin Store	d in ) ng	Dadongm Store (suspended May 2015) Hefei Baihuajing Store (suspended May 2015) Anhui	oad Store uspended in Dec (215) hangzhou ahong Store vartially uspended in May (217) i'an Xiaozhai tore (suspended	eople fore Nanya pended in g Outlet ou Wujin pended in	<ul> <li>Xuzh</li> <li>Squa</li> <li>Kunn</li> <li>Store</li> <li>Aug 2</li> <li>Yanc</li> <li>Store</li> <li>Chan</li> <li>Store</li> </ul>	ekou tyle Center cheng nghu tyle Center	Xinji Lifes Yanc Julor Lifes Nant	Center Kunshan Lifestyle Center Jiangning Lifestyle Center Ma'anshan Lifestyle Center Nantong Renmin Road Store Wuhu Store	Qujiang ifestyle	Lifestyle Center Nanjing # Xianlin Hubin Tiandi Zone B Nanjing Golden Eagle World Yangzhou

<sup>\*</sup> Nanjing Xinjiekou Store, together with the additional area of 81,098 sq.m., was upgraded to a lifestyle center in Apr 2014.

<sup>#</sup> Nanjing Xianlin Store, together with the additional area of 168,900 sq.m., was upgraded to a lifestyle center in Nov 2017.

#### **Self-Owned Properties**

- Self-owned properties in prime locations account for 63.0% of GFA.
- Lifestyle centers represent 74.2% of GFA.
- # In the format of lifestyle center

Store

\* As a percentage of total GFA (sq. m.) as at 31 Dec 2017

3.5%*	
Leased from independent	
3rd parties	

31.6%\* Leased from related parties

1.9%\* Managed

Owned-toleased GFA ratio

Store

**63.0%**\* Owned

	(in operation)	Owned / Leased	GFA (sq. m.)		(in operation)	Owned / Leased	GFA (sq. m.)
1	Nanjing Xinjiekou <sup>#</sup>	Owned / Leased	85,303 / 29,242	17	Liyang	Owned / Leased	53,469 / 18,355
2	Nantong	Owned	9,297	18	Xuzhou People's Square	Owned	37,457
3	Yangzhou	Owned / Leased	37,562 / 3,450	19	Yancheng Outlet	Leased	18,377
4	Xuzhou	Owned	59,934	20	Yancheng Julonghu #	Leased	110,848
5	Xi'an Gaoxin	Owned	27,287	21	Nantong (lifestyle) #	Owned	94,700
6	Taizhou	Owned	58,374	22	Danyang <sup>#</sup>	Leased	52,976
7	Kunming #	Owned	116,817	23	Kunshan #	Owned	118,500
8	Nanjing Zhujiang	Leased	33,578	24	Nanjing Jiangning #	Leased	144,710
9	Huai'an	Owned	55,768	25	Ma'anshan #	Leased	87,568
10	Yancheng #	Owned	95,904	26	Nantong Renmin Road	Owned	30,191
11	Yangzhou Jinghua	Leased	29,598	27	Wuhu Shopping	Owned	30,629
12	Shanghai	Leased	29,651	28	Wuhu New City #	Owned	98,906
13	Nanjing Hanzhong	Leased	12,462	29	Xi'an Qujiang <sup>#</sup>	Managed	48,502
14	Nanjing Xianlin <sup>#</sup>	Leased / Owned	42,795 / 168,900	30	Suzhou #	Owned	176,764
15	Anhui Huaibei	Leased	34,714	31	Golden Eagle World #	Leased	227,396
16	Suqian	Owned	65,410	32	Yangzhou New City #	Owned	153,560
					Total		2,498,954 <sup>@</sup>

<sup>@</sup> Excludes Jiahong and Lianyungang Supermarkets and Changzhou and Yancheng Aquariums, with total GFA of 24,300 sq.m..

## **Merchandise Offering**



Offering a full range of mid-to-high-end merchandise to meet the one-stop shopping needs of customers.

	Merchan	dise Mix (Co	ncession	aire and Direct Sales) in 2017
Category	2017 GSP Contribution	2016 GSP Contribution	(+/- ) % points	Top Performing Brands
Apparel & Accessories	48.9%	50.9%	-2.0	TEENIEWEENIE C.BANNER 千百度 阿玛施 <b>BellE</b>
Gold, Jewelry and Timepieces	17.8%	16.9%	+0.9	TESIRO OMEGA LONGINES 老原祥 周大福 CHOW TRI FOOK
Cosmetics	10.5%	9.6%	+0.9	LANCÔME Dior SK-II CHANEL L'OCCITANE ESTEE LAUDER Sulwhasoo CLINIQUE
Outdoor, Sports Clothing and Accessories	7.5%	7.1%	+0.4	SKECHERS adidas new balance FILA WIKE
Tobacco and Wines, Household and Handicrafts	4.1%	4.1%	+0.0	⑩ 北京同任堂
Electronics and Appliances	3.2%	3.9%	-0.7	Canon & Sony CJI
Children's Wear and Toys	3.8%	3.8%	+0.0	E·LAND KIDS odidas kids NikeKids Pawipaw Coo
Supermarket and Others	4.2%	3.7%	+0.5	データ

#### **Broad VIP Customer Base**



## Continuously expanding VIP customer base, strengthening loyalty and providing the foundation for long-term growth.

- 2.9M VIP members with 1.9M members connected into the "Goodee Mobile App".
- VIP consumption accounted for 56.1% of total GSP in 2017.
- 2 types:
  - G. Club: Platinum and Gold levels with varying discounts, enrollment and renewal based on consumption.
  - -G. Point: pre-VIP, free to enroll, with point accrual only.
- Point awards, exclusive benefits.
- Introduced co-branded credit cards with different banks.

\* As at 31 Dec 2017.

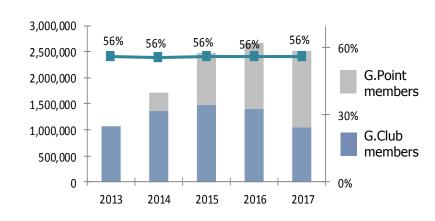






#### **VIP** consumption

VIP members % of Total GSP







#### **Store Sales**



Golden Eagle is the leading premium retail store chain targeting the mid-to-high-end market in second-tier cities.

	Chain Store	Years into operation (1)	Retail OFA (sq.m.)	Lifestyle OFA (sq.m.)	Total OFA (sq.m.) <sup>(2)</sup>	2017 Sales (RMB'M)	SSSG (%)	2017 ASP (RMB) <sup>(3)</sup>	2016 ASP (RMB) <sup>(3)</sup>	
Store	Stores under SSSG calculation									
1	Nanjing Xinjiekou Lifestyle Center	22	65,568	15,570	81,138	2,968	3.0%	1,550	1,484	
2	Nantong (4)	17	5,693	64	5,757	4 (4)	-	n/a <sup>(4)</sup>	578	
3	Yangzhou	16	28,105	1,032	29,136	1,323	-2.3%	1,309	1,204	
4	Xuzhou	14	40,840	2,989	43,829	1,733	3.1%	1,100	1,021	
5	Xi'an Gaoxin	11.5	19,278	2,489	21,767	835	2.7%	1,506	1,299	
6	Taizhou	11	34,493	6,457	40,950	793	1.5%	1,119	1,035	
7	Kunming Lifestyle Center	10.5	42,208	36,306	78,514	575	-2.9%	781	752	
8	Nanjing Zhujiang	10	20,725	5,978	26,703	372	-3.8%	754	742	
9	Huai'an	9	29,602	4,180	33,782	449	-2.3%	960	899	
10	Yancheng Lifestyle Center	9	46,633	13,971	60,604	1,272	6.5%	1,099	1,035	

<sup>(1)</sup> As at 31 Dec 2017.

<sup>(2)</sup> Retail OFA of 1,216,494 sq.m., Lifestyle OFA of 471,352sq.m. and total OFA of 1,687,846 sq.m. as at 31 Dec 2017.

<sup>(3)</sup> Same store ASP of RMB967 (2016: RMB884) ,increased by 1 9.4%, excluding supermarket sales.

<sup>(4)</sup> Nantong store has been upgraded to a sport-themed concept store in Oct 2016 and mainly generates rental income.

#### **Store Sales** (Cont'd)



	Chain Store	Years into operation (1)		Lifestyle OFA (sq.m.)	Total OFA (sq.m.) <sup>(2)</sup>	2017 Sales (RMB'M)	SSSG (%)	2017 ASP (RMB) <sup>(3)</sup>	2016 ASP (RMB)(3)
11	Yangzhou Jinghua	8.5	19,069	213	19,282	585	7.7%	825	764
12	Shanghai	8.5	9,593	17,493	27,086	144 <sup>(5)</sup>	93.6% <sup>(5)</sup>	8,487	7,305
13	Nanjing Hanzhong	8.5	9,805	531	10,336	270	0.0%	427	416
14	Nanjing Xianlin	8	80,131	26,633	106,764	798	5.5%	554	505
15	Anhui Huaibei	7	25,850	2,961	28,811	335	-2.7%	616	594
16	Suqian	6	41,177	10,081	51,258	539	14.6%	805	739
17	Liyang	6	42,184	4,487	46,671	62	-52.6%	887	593
18	Xuzhou People's Square	6	18,094	9,267	27,361	244	-6.8%	643	606
19	Yancheng Outlet	5.5	15,086	484	15,569	151	5.1%	407	377
20	Yancheng Julonghu Lifestyle Center	3.5	61,235	30,543	91,778	517	21.8%	815	723

<sup>(1)</sup> As at 31 Dec 2017.

<sup>(2)</sup> Retail OFA of 1,216,494 sq.m., Lifestyle OFA of 471,352sq.m. and total OFA of 1,687,846 sq.m. as at 31 Dec 2017.

<sup>(3)</sup> Same store ASP of RMB967 (2016: RMB884) ,increased by 1 9.4%, excluding supermarket sales.

<sup>(5)</sup> Store closed for major revamp since May 2014 and re-launched in Oct 2016.

#### **Store Sales** (Cont'd)



	Chain Store	Years into operation (1)		Lifestyle OFA (sq.m.)	Total OFA (sq.m.)	2017 Sales (RMB'M)	SSSG (%)	2017 ASP (RMB) (3)	2016 ASP (RMB) (3)
21	Nantong Lifestyle Center	3	40,407	5,856	46,263	492	24.9%	1,020	842
22	Danyang Lifestyle Center	3	26,200	14,187	40,387	58	-44.4%	418	483
23	Kunshan Lifestyle Center	3	47,859	32,917	80,776	521	27.5%	782	673
24	Jiangning Lifestyle Center	2.5	75,635	30,696	106,331	483	19.5%	781	638
25	Ma'anshan Lifestyle Center	2.5	44,646	17,729	62,375	317	13.8%	800	670
26	Wuhu Shopping Center	2	20,777	9,147	29,924	159	-13.0%	834	703

<sup>(1)</sup> As at 31 Dec 2017.

<sup>(2)</sup> Retail OFA of 1,216,494 sq.m., Lifestyle OFA of 471,352sq.m. and total OFA of 1,687,846 sq.m. as at 31 Dec 2017.

<sup>(3)</sup> Same store ASP of RMB967 (2016: RMB884) ,increased by 1 9.4%, excluding supermarket sales.

#### Store Sales (Cont'd)



	Chain Store	Years into operation (1)		Lifestyle OFA (sq.m.)	Total OFA (sq.m.)	2017 Sales (RMB'M)	SSSG (%)	2017 ASP (RMB) (3)	2016 ASP (RMB) (3)	
Stores not included in SSSG calculation										
27	Nantong Renmin Road	2	1,561	21,317	22,878	13	-	n/a <sup>(6)</sup>	-	
28	Wuhu New City	2	23,478	35,695	59,172	15	-	n/a <sup>(6)</sup>	-	
29	Suzhou Lifestyle Center	Jan 2017	53,879	35,910	89,789	272	-	765	-	
30	Nanjing Golden Eagle World	Nov 2017	130,918	36,465	167,383	88	-	953		
31	Yangzhou New City	Dec 2017	63,743	32,413	96,156	15	-	821		
Man	Managed Store									
32	Xi'an Qujiang Lifestyle Center	Dec 2016	32,020	7,295	39,315	n/a	-	n/a	-	

<sup>(1)</sup> As at 31 Dec 2017.

<sup>(2)</sup> Retail OFA of 1,216,494 sq.m., Lifestyle OFA of 471,352sq.m. and total OFA of 1,687,846 sq.m. as at 31 Dec 2017.

<sup>(3)</sup> Same store ASP of RMB967 (2016: RMB884) ,increased by 1 9.4%, excluding supermarket sales.

<sup>(6)</sup> Closed for major revamp and re-launched in Oct 2016. The stores mainly operate under lease model.



#### **Disclaimer**



- The material in this document is a presentation of general background information about the Company's activities at the date of the presentation. It is information given in summary form and does not purport to be complete. It is not intended to be relied upon as advice to potential investors. This presentation may not be reproduced or redistributed to any other person and you agree to keep the contents herein confidential. No representation or warranty, express or implied is made and no reliance should be placed on the accuracy, fairness or completeness of the information presented herein.
- These documents are not an offer of securities for sale inside or outside of the United States. Securities may not be offered or sold in the United States unless they are registered or exempt from registration. Any offering of securities to be made in the United States will be made by means of an offering circular that may be obtained from the Bank. Such offering circular will contain detailed information about the company and its management, as well as the Company's financial statements.
- This document may not be copied or otherwise reproduced and may not be distributed in the United States or to U.S. persons, or in Canada or Japan.