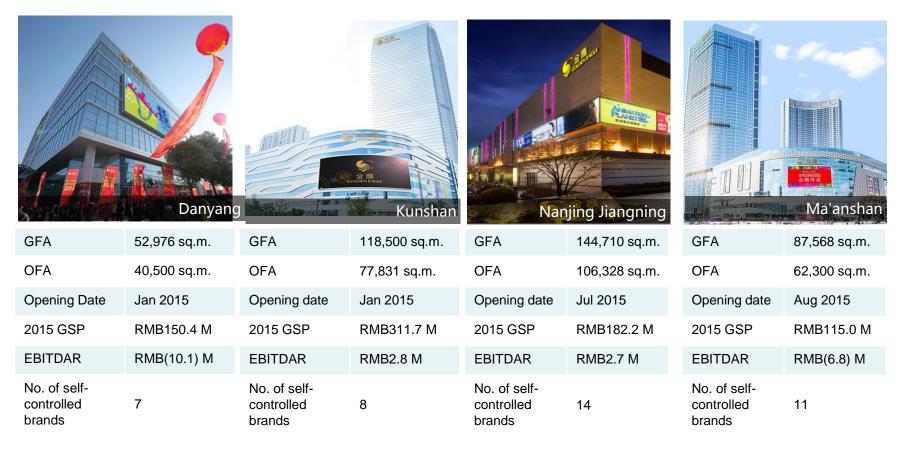






Continue to implement the "comprehensive lifestyle concept"

Opened 4 brand new lifestyle centers with encouraging performances





Solidify the Group's presence in Jiangsu and Anhui

 adhere to the development strategy of acquiring premium properties at low cost, the Group completed the acquisition of four commercial projects on 31 December 2015









GFA	30,191 sq.m.	GFA	23,710 sq.m.
OFA	21,115 sq.m.		
2015 GSP	RMB62.7 M #	2015 GSP	RMB8.5 M #
EBITDAR	RMB(9.2) M #	EBITDAR	RMB7.5 M #

GFA	30,629 sq.m.
OFA	29,105 sq.m.
2015 GSP	RMB216.1 M #
EBITDAR	RMB5.7 M #

GFA	98,906 Sq.m.
OFA	61,104 sq.m.
2015 GSP	RMB1.4 M # (trial operation since Aug 2014)
EBITDAR	RMB(36.2) M #

00 006 00 0

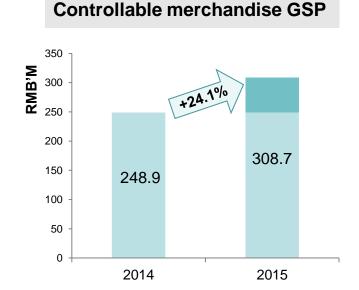
[#] Full year performance prior to the acquisition



- Continue to enrich value-for-money and distinctive merchandise offering
 - Enlarged the portfolio of controllable merchandise from 43 to 67 brands
 - Continue to focus on unique distinctive fashion brands as well as international household brands
 - 2015 GSP RMB308.7 million, û 24.1% YOY









Automobile

- 2015 GSP RMB295.8 million
- Chain operation of automobile integrated services provides extensive value-added services to VIP customers
- ✓ Volkswagen 4S shop
- ✓ International Luxury Automobile Sales
- ✓ Premium Second Hand Car Dealership
 - 2 stores with 35 cars sold in Jan and Feb 2016
- ✓ Inspection Services
- ✓ Automobile Repair, Maintenance and Modification
- ✓ Car Beauty
- ✓ Road Rescue









Continue to develop star business, G-mart premium supermarket

- One of the major traffic drawers, targeting to customers who are looking for high quality of life experience
- G-Mart generated RMB845.1 million GSP in 2015, 1 20.2% YOY









Continue to develop O2O business model

- "goodee mobile App" registered over 4.8 million downloads, 1 140% with various enhanced functions to upgrade customers' shopping experience and convenience
- 1.2 million VIP customers
 connected their E-VIP cards with
 the App
- newly launched functions, including movie ticket booking (看电影), F&B information and merchandise search





Continue to develop O2O business model

Experience Store

APPs



Launched on 20 May 2015



Launched on 18 August 2015 8 stores opened at 31 December 2015

The soft launch of "金鹰购 Jinying.com"

- Effectively combined the functions of cross-border e-commerce and reward points redemption.
- Baby products, nutrition & health, beauty skin care cosmetics and imported food from US, Europe, Australia, New Zealand, Japan and Korea.
- 2015 GSP RMB45.0 million and it is profit making







Our Future Network







		No. of Stores	sq.m.
•	Lifestyle Center	16	2.1M
	Department Store	18	0.8M
	Total	34	2.9M





Incorporated in the Cayman Islands with limited liability Stock code:3308

Business Review

Growing Presence in the PRC

Wuhu New City

Store



- The Group's total GFA as at 31 December 2015 was 1,766,394 sq.m.
- Out of 29 operating stores, 10 stores are in the format of lifestyle center

Nanjing Xinjiekou Store	Nantong Yangzhou Store Store	Suzhou Store (closed in Feb 2013)	Xuzhou Store	•	Xi'an Guomao Store (closed in Oct 2010)	Xi'a Gao Stor Taiz Stor	xin e :hou	Kunming Lifestyle Centre Nanjing Zhujiang Store	Huai'an Store Yancheng Lifestyle Center
1996 - 1996 1999	2000 2001	2002	2003	2004	2005	2	006	2007	2008
2015	2014 20	13 2	2012		2011		20	10	2009
 Danyang Lifestyle Center Kunshan Lifestyle Center Jiangning Lifestyle Center Ma'anshan Lifestyle Center Nantong Renmin Road Store Wuhu Store 	Nanjing Xinjiekou Lifestyle Center Yancheng Julonghu Lifestyle Center Nantong Lifestyle Center	Square Kunmii Store (suspend	u People Store ng Nanya ded in Aug eng Outlet	Ro (si 20 • CI Ji • Xi St (si	efei Suzhou oad Store uspended in De 015) hangzhou ahong Store i'an Xiaozhai tore uspended in Oc 014)	· •	Store (suspendary 2 Hefe Bailth Store (suspendary 2 Anhu	engmen ended in 015) i uajing ended in 015)	 Yangzhou Jinghua Store Shanghai Store Nanjing Hanzhong Store Nanjing Xianlin Store

Nanjing Xinjiekou Store, together with the additional area of 81,098 sg.m., was upgraded to a lifestyle center in April 2014

Wujin Store

2015)

(suspended in Dec

Huaibei Store

Self Owned Properties

- 金鷹商貿集團有限公司 GOLDEN EAGLE RETAIL GROUP LIMITED
- Self-owned properties in prime locations account for 61.9%* of our GFA
- ▶ 58.6% of our GFA is in the lifestyle center format
 - # In the format of lifestyle center
 - * As a percentage of total GFA (sq. m.) as at 31 Dec 2015

	Store (in operation)	Owned / Leased	GFA (sq. m.)
1	Nanjing Xinjiekou #	Owned / Leased	85,303 / 29,242
2	Nantong	Owned	9,297
3	Yangzhou	Owned / Leased	37,562 / 3,450
4	Xuzhou	Owned	59,934
5	Xi'an Gaoxin	Owned	27,287
6	Taizhou	Owned	58,374
7	Kunming #	Owned	116,817
8	Nanjing Zhujiang	Leased	33,578
9	Huai'an	Owned	55,768
10	Yancheng #	Owned	95,904
11	Yangzhou Jinghua	Leased	29,598
12	Shanghai	Leased	19,668
13	Nanjing Hanzhong	Leased	12,462
14	Nanjing Xianlin	Leased	42,795
15	Anhui Huaibei	Leased	34,714

Owned-to-
leased GFA
ratio

31.3%*Leased from related parties

61.9 %*
Owned

6.8%* Leased from independent 3rd parties

Store (in operation)	Owned / Leased	GFA (sq. m.)	
Changzhou Jiahong	Owned / Leased	18,362 / 34,183	
Suqian	Owned	65,410	
Liyang	Owned / Leased	53,469 / 18,355	
Xuzhou People's Square	Owned	37,457	
Yancheng Outlet	Leased	18,377	
Yancheng Julonghu #	Leased	110,848	
Nantong (lifestyle)#	Owned	94,700	
Danyang #	Leased	52,976	
Kunshan #	Owned	118,500	
Jiangning [#]	Leased	144,710	
Ma'anshan [#]	Leased	87,568	
Nantong Renmin	Owned	30,191	
Wuhu	Owned	30,629	
Wuhu (lifestyle) #	Owned	98,906	
Total		1,766,394	
	(in operation) Changzhou Jiahong Suqian Liyang Xuzhou People's Square Yancheng Outlet Yancheng Julonghu * Nantong (lifestyle)* Danyang * Kunshan * Jiangning * Ma'anshan* Nantong Renmin Wuhu Wuhu (lifestyle) *	(in operation) Changzhou Jiahong Suqian Changzhou Jiahong Owned / Leased Owned Liyang Owned / Leased Owned / Leased Owned / Leased Xuzhou People's Square Yancheng Outlet Yancheng Julonghu # Leased Nantong (lifestyle) # Owned Danyang # Leased Kunshan # Owned Jiangning # Leased Ma'anshan # Leased Nantong Renmin Owned Wuhu Wuhu (lifestyle) # Owned	

Merchandising Offering



Offer a wide range of mid-to-high-end merchandises to meet the "one-stop shopping" needs of our customers

	Merchandise Mix in 2015									
Category	2015 GSP Contribution	2014 GSP Contribution (Restated)	(+/-) % points	Top Performing Brands						
Apparel & Accessories	49.8%	50.1%	-0.3	TEENIEWEENIE C31 ROTC C.BANNER 千百度 Belle IIII						
Gold, Jewellery and Timepieces	17.3%	19.9%	-2.5	○ 老鳳祥 OMEGA LONGINES TIME VALLÉE 时光天地 □ CHOW TRIFFOOK						
Cosmetics	8.7%	8.6%	+0.1	LANCÔME Dior SK-II G CHANEL CLINIQUE ESTEE LAUDER AUPRES LANEIGE & Kiehl's						
Outdoors and Sportswear	5.8%	4.8%	+1.0	SKECHERS adidas new balance FILA WIKE Wolfskin AT HOME OUTDOORS						
Electronics and Appliances	4.5%	4.4%	+0.1	Canon LEUSE & SONY.						
Tobacco and Wines, Household and Handicrafts	4.1%	4.4%	-0.3	サマライを ・ ・ ・ ・ ・ ・ ・ ・ ・ ・ ・ ・ ・						
Children's Wear and Toys	3.3%	2.8%	+0.5	E·LAND KIDS adidas kids NikeKids allowlugh Pawer Pawer						
Supermarket and Others	6.5%	5.0%	+1.4	G marts Mr.Pizza ・						

A Broad VIP Customer Base



A broad and growing VIP customer base continued to strengthen customer loyalty to pave way for long-term growth

- 2.5 million members*
- VIP consumption accounted for 56.3% of total GSP in 2015
- 2 types:
 - i) G. Club: Platinum and Gold, application and renewal based on spending
 - ii) G. Point: Pre-VIP, free to apply and point awards only
- Point awards, exclusive benefits
- Introduced co-branded credit cards with different banks













^{*} As at 31 December 2015

Store Sales



The leading stylish premium department store chain in second-tier cities, catering for the mid-to-high-end retail market

	Chain Store	Years into operation (1)	Retail OFA (sq.m.)	Lifestyle OFA (sq.m.)	Total OFA (sq.m.) ⁽²⁾	2015 Sales (RMB'M)	SSSG (%)	2015 ASP (RMB) ⁽³⁾	2014 ASP (RMB) ⁽³⁾
1	Nanjing Xinjiekou Lifestyle Center	19.5	57,840	22,769	80,609	2,955 ⁽⁴⁾	-5.3% ⁽⁴⁾	1,411	1,459
2	Nantong	15	5,546	211	5,757	171	-31.7%	864	1,023
3	Yangzhou	14	27,478	1,403	28,881	1,507	-6.6%	1,111	1,045
4	Xuzhou	12	37,581	5,654	43,235	1,775	-8.1%	989	991
5	Xi'an Gaoxin	9.5	18,788	1,929	20,717	929 ⁽	-11.8%	1,243	1,230
6	Taizhou	9	32,240	8,640	40,880	796	-4.3%	877	841
7	Kunming Lifestyle Center	8.5	38,366	39,674	78,040	690	5.5%	890	904
8	Nanjing Zhujiang	8	20,294	6,213	26,507	450	-22.4%	740	845

⁽¹⁾ As at 31 December 2015

⁽²⁾ Retail OFA of 817,1973 sq.m., Lifestyle OFA of 396,989 sq. m. and total OFA of 1,214,962 sq. m. as at 31 December 2015

⁽³⁾ Excluding supermarket sales. Same store ASP RMB 866 (2014: RMB 882) 🖡 1.8%

⁽⁴⁾ Including sales contribution from 81,098 sq. m. additional GFA soft-opened in 26 April 2014

Store Sales (Cont'd)



	Chain Store	Years into operation (1)	Retail OFA (sq.m.)	Lifestyle OFA (sq.m.)	Total OFA (sq.m.) (2)	2015 Sales (RMB'M)	SSSG (%)	2015 ASP (RMB) ⁽³⁾	2014 ASP (RMB) ⁽³⁾
9	Huai'an	7	27,117	6,583	33,700	490	-3.1%	858	835
10	Yancheng Lifestyle Center	7	42,112	17,962	60,074	1,203	-3.1%	996	916
11	Yangzhou Jinghua	6.5	18,621	594	19,215	530	11.2%	693	609
12	Shanghai	6.5	1,614	0	1,614	80 (5)	-48.6% ⁽⁵⁾	5,949	3,538
13	Nanjing Hanzhong	6.5	9,799	537	10,336	280	0.3%	410	409
14	Nanjing Xianlin	6	29,897	3,593	33,490	726	1.7%	478	467
15	Anhui Huaibei	5	22,821	5,977	28,798	338	2.1%	608	606
16	Changzhou Jiahong	4.5	25,448	9,479	34,927	60 ⁽⁶⁾	-34.1% ⁽⁶⁾	418	518
17	Suqian	4	39,558	11,700	51,258	446	19.4%	680	642

⁽¹⁾ As at 31 December 2015

⁽²⁾ Retail OFA of 817,1973 sq.m., Lifestyle OFA of 396,989 sq.m. and total OFA of 1,214,962 sq.m. as at 31 December 2015

⁽³⁾ Excluding supermarket sales. Same store ASP RMB866 (2014: RMB882) 1.8%

⁽⁵⁾ Store closed for major revamp since 30 May 2014

⁽⁶⁾ Due to unsatisfactory property condition, GFA was reduced from 59,906 sq.m. to 45,690 sq.m. since Oct 2014

Store Sales (Cont'd)



	Chain Store	Years into operation (1)	Retail OFA (sq.m.)	Lifestyle OFA (sq.m.)	Total OFA (sq.m.) ⁽²⁾	2015 Sales (RMB'M)	SSSG (%)	2015 ASP (RMB) ⁽³⁾	2014 ASP (RMB) ⁽³⁾
18	Liyang	4	28,253	18,418	46,671	186	-8.8%	583	538
19	Xuzhou People's Square	4	15,990	11,162	27,152	276	5.8%	700	654
20	Yancheng Outlet	3.5	14,568	585	15,153	132	1.6%	346	337
21	Yancheng Julonghu Lifestyle Center	1.5	53,420	30,006	83,426	357	-	752	712
22	Nantong Lifestyle Center	1	38,372	7,867	46,239	325	-	753	939
23	Danyang Lifestyle Center	Jan 2015	29,117	11,383	40,500	150	-	578	-
24	Kunshan Lifestyle Center	Jan 2015	37,337	40,494	77,831	312	-	700	-
25	Jiangning Lifestyle Center	Jul 2015	65,134	41,194	106,328	182	-	621	-
26	Ma'anshan Lifestyle Center	Aug 2015	33,876	28,424	62,300	115	-	737	

⁽¹⁾ As at 31 December 2015

⁽²⁾ Retail OFA of 817,1973 sq.m., Lifestyle OFA of 396,989 sq.m. and total OFA of 1,214,962 sq.m. as at 31 December 2015

⁽³⁾ Excluding supermarket sales. Same store ASP RMB866 (2014: RMB882) 1 1.8%





Incorporated in the Cayman Islands with limited liability Stock code:3308

Upcoming New Stores

Upcoming New Stores



	Upcoming store GFA (sq .m.)	Owned / Leased	2016	2017 and onwards	
1	Qujiang, Shaanxi @	Managed	48,502		
2	Suzhou 2, Jiangsu @	Owned	176,764 ^{&}		
3	Hexi, Nanjing @	Owned / Managed		160,000 / 114,000	
4	Xianlin Additional, Nanjing @	Owned		168,900	
5	Xuzhou Additional, Jiangsu @	Owned / Managed		48,800 / 10,000	
6	Jiangdu, Yangzhou @	Owned		250,000	
7	Changzhou 3, Jiangsu	Leased		60,000	
8	Danyang Additional, Jiangsu @	Leased		58,100	
	Total	1,095,066	225,266	869,800	
	% Year End GFA Increase	1,766,394 (as at 31 Dec 2015)	12.8%	43.7%	
	% of Owned Property (GFA)		63.8%	66.3%	
	Estimated Max Capex. (RMB)		Around 1.5 billion each year		

[@] To be in the format of comprehensive lifestyle center (全生活中心) & Including car parking spaces of 44,741 sq.m..





Incorporated in the Cayman Islands with limited liability Stock code:3308

Financial Highlights

2015 Profit Analysis



Year ended 31 December (RMB million)	2015	2014 (restated)	(+/-)
Gross Sales Proceeds (GSP) Concessionaire Sales Direct Sales Rental Income Automobile Services Fees Management Fee Income	16,291.8 13,993.1 2,024.8 236.5 33.6 3.8	16,254.0 14,205.2 1,866.9 149.9 32.0	+0.2% -1.5% +8.5% +57.7% +5.3% n/a
Gross Profit Profit Attributable to Shareholders EPS – Basic (RMB)	2,685.8	2,602.7	+3.2%
	1,039.7	1,086.9	-4.3%
	0.597	0.602	-0.8%
Retail EBITDA	1,206.4	1,328.9	-9.2%
	1,561.2	1,585.5	-1.5%

22

2015 Margin Analysis



<i>Year ended 31 December</i> (%)	2015	2014 (+/-) (restated) % points
Gross Margin	19.3%	18.7% +0.5
Concessionaire rate from concessionaire sales (new store dilution)	17.7%	18.2% -0.5
Merchandise sales margin (increase controllable merchandise sales)	20.8%	16.6% +4.2
Automobile sales margin	0.4%	3.1% -2.7

Financial Position



RMB million	As at 31 Dec 2015	As at 31 Dec 2014 (restated)
Total Assets	19,813.1	16,620.0
Total Liabilities	14,493.6	11,175.1
Net Assets	5,319.5	5,444.9
Cash and Near Cash (note 1)	4,290.9	5,429.6
Total Borrowings Short-term Loans 10-Year Secured Bank Loans 3-Year Syndicated Loans 10-Year Senior Notes Net Debts	8,311.8 233.7 778.5 4,866.4 2,433.2 (4,020.9)	5,546.0 1,013.8 - 2,112.6 2,419.6 (116.4)
Gearing Ratio (note 2)	42.0%	33.4%

Note 1: Cash and near cash represents bank balances and cash and various short-term bank related deposits, including investments in interest bearing instruments, structured bank deposits and restricted cash

Note 2: *Gearing ratio = total borrowings / total assets*

Cash Flow Statement

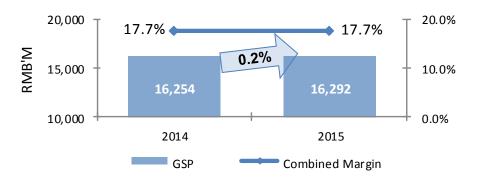


Year ended 31 Dec (RMB million)	2015	2014 (restated)
Net cash generated from operating activities - Operating cash flows before working capital movements - Decrease in deferred revenue	1,017.2 1,707.7 (278.0)	717.4 1,632.8 (401.2)
Net cash used in investing activities - Capex for the period - Acquisition of subsidiaries and assets - Changes in short-term bank related deposits - Interests in joint venture and associates	(649.1) (1,040.8) (677.3) 1,608.1 (813.8)	(465.2) (1,063.4) (80.0) 659.5 (351.3)
Net cash generated from (used in) financing activities - Increase in net bank borrowings - Repurchase of own shares - Redemption of senior notes - Dividends paid to owners of the Company	43.2 1,632.7 (787.6) (109.0) (455.0)	(115.9) 1,002.4 (461.1) - (522.0)
Net increase in cash and cash equivalents	411.3	136.3 ₂₅

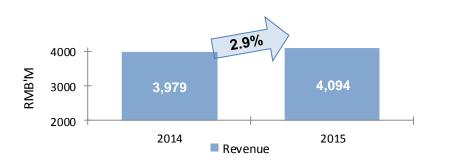
Growth and profitability

金鷹商貿集團有限公司 GOLDEN EAGLE RETAIL GROUP LIMITED

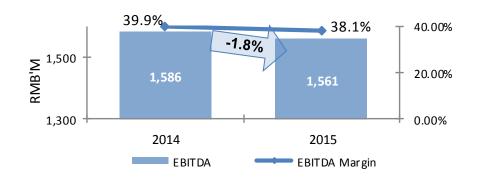
GSP & Combined Margin



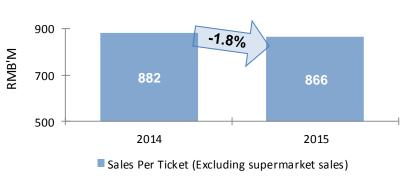
Revenue



EBITDA



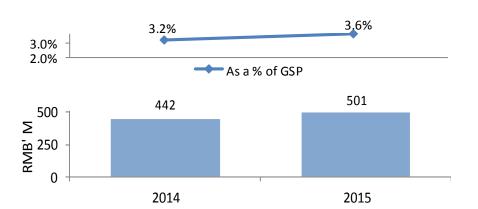
Sales Per Ticket (same store basis)



Expense ratio



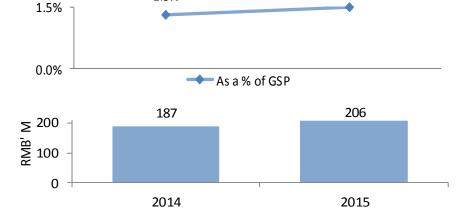
Staff Expense



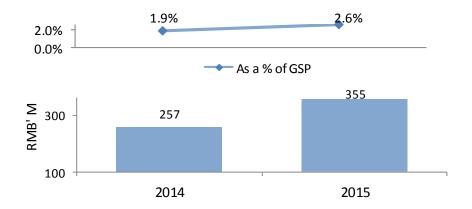
Rental Expense

1.3%

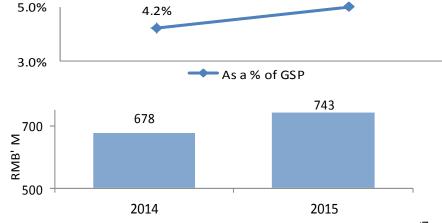
1.5%



Depreciation and Amortisation



Other Operating Expenses



5.0%



Disclaimer



- The material in this document is a presentation of general background information about the Company's activities at the date of the presentation. It is information given in summary form and does not purport to be complete. It is not intended to be relied upon as advice to potential investors. This presentation may not be reproduced or redistributed to any other person and you agree to keep the contents herein confidential. No representation or warranty, express or implied is made and no reliance should be placed on the accuracy, fairness or completeness of the information presented herein.
- These documents are not an offer of securities for sale inside or outside of the United States. Securities may not be offered or sold in the United States unless they are registered or exempt from registration. Any offering of securities to be made in the United States will be made by means of an offering circular that may be obtained from the Bank. Such offering circular will contain detailed information about the company and its management, as well as the Company's financial statements.
- This document may not be copied or otherwise reproduced and may not be distributed in the United States or to U.S. persons, or in Canada or Japan.