



Achievements in 2009

- Achieved encouraging results amid challenging market landscape in 2009
 - ✓ Total GSP increased to RMB 8,191.7 million, ¹ 31.1%
 - ✓ Concessionaire rate remains stable at 20.3%
- Same store sales growth ("SSSG") maintained at a high level of 17.5%
- Nanjing Xinjiekou Store, Yangzhou Store and Xuzhou Store recorded SSSG of 8.6%, 13.6% and 21.3% respectively
- Xi'an Gaoxin Store, Taizhou Store, Kunming Store and Nanjing Zhujiang Store recorded strong SSSG of 53.8%, 40.1%, 46.9% and 41.8% respectively



Achievements in 2009

- Number of VIPs further increased to over 743,000, accounting for 63.2% of the Group's total GSP
- Managed Nanjing Orient Store and opened Yangzhou Jinghua Store, Shanghai Store, Nanjing Hanzhong Store, additional area for Taizhou Store and Nanjing Xianlin Store bringing the total number of stores from 12 to 17, with total GFA increased to approx. 539,000 sq. m.
- Entered into co-operation agreements to open new stores in Jiangsu, Anhui and Yunnan Provinces



2009 Financial Highlights

Year ended 31 December (RMB million)	2009	2008	(+/-)
Gross Sales Proceeds (GSP)	8,191.7	6,249.0	+31.1%
- Concessionaire Sales	7,564.6	5,786.7	+30.7%
- Direct Sales	588.9	438.5	+34.3%
- Rental Income and Management Service Fees	38.2	23.8	+60.5%
EBITDA	1,062.1	786.1	+35.1%
EBIT (Profit from operations)	958.2	710.0	+35.0%
Profit Attributable to Shareholders	250.9	613.4	-59.1%
EPS – Basic (RMB)	0.137	0.339	-59.6%



2009 Financial Highlights

Year ended 31 December (RMB million)	2009	2008	(+/-)
Profit Attributable to Shareholders			
As reported	250.9	613.4	-59.1%
Excluding the effects of Convertible Bonds related items:			
 Fair value changes on conversion and redemption options 	461.7	(74.1)	
- Effective interest expense	55.4	81.4	
- Exchange difference		(48.6)	
As adjusted	768.0	<u>572.1</u>	+34.2%
Adjusted basic earnings per share (RMB)	0.419	0.316	+32.8%



Financial Position

RMB Million	As at 31 Dec 2009	As at 31 Dec 2008
Total Assets	5,983.4	4,782.6
Total Liabilities	3,064.8	3,124.7
Net Assets	2,918.6	1,657.9
Convertible Bonds	-	852.8
Short-term bank loan	269.0	-
Cash and near cash (note 1)	2,290.0	2,090.6
Gearing Ratio (note 2)	4.5%	17.8%
Adjusted gearing Ratio (note 3)	-	17.8%

- Note 1: Cash and near cash represents bank balances and cash and various short-term bank related deposits, including structured bank deposit and pledged bank deposit.
- Note 2: Gearing ratio = total bank borrowings and convertible bonds / total assets
- Note 3: Adjusted gearing ratio excludes the effects of pledged bank deposit and short-tern bank loan.

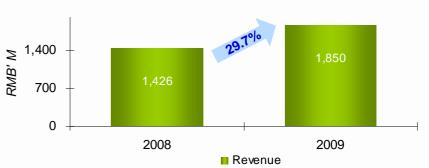


Strong Growth and Profitability



Revenue

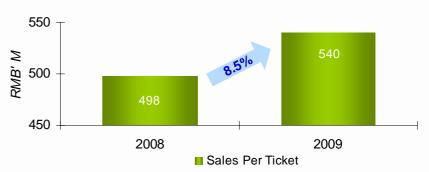




Operating Profit

Sales Per Ticket (same store basis)

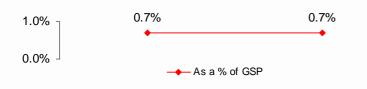


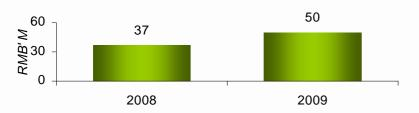




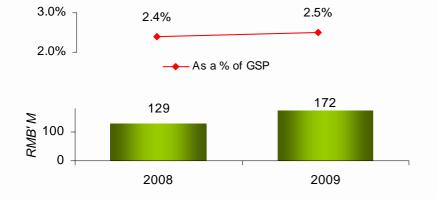
Stable Expense Ratios

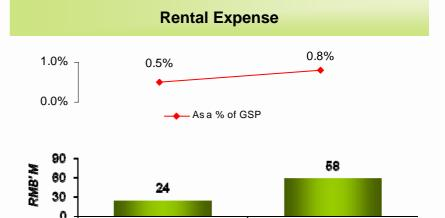
Advertising and Promotion Expense





Staff Expense

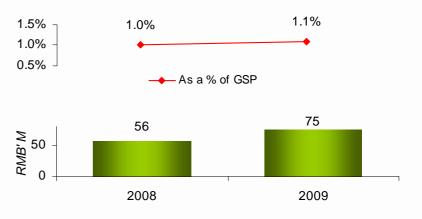




Water and Electricity Expense

2009

2008



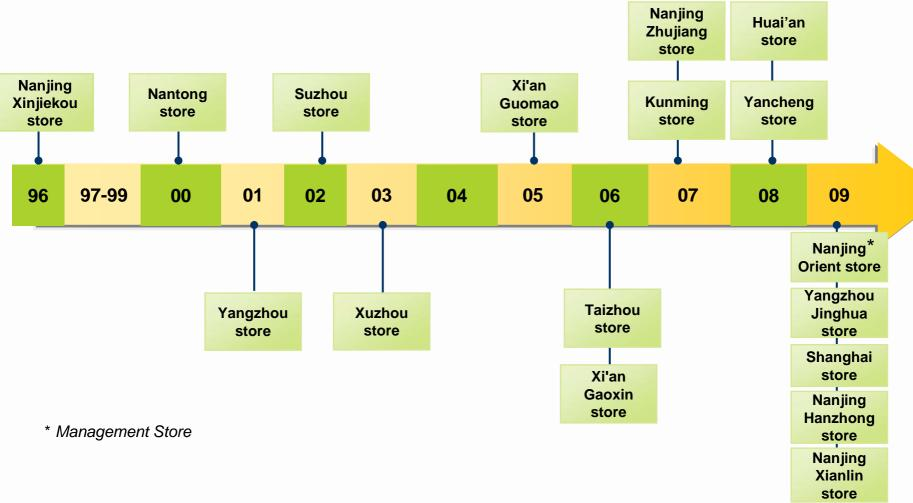






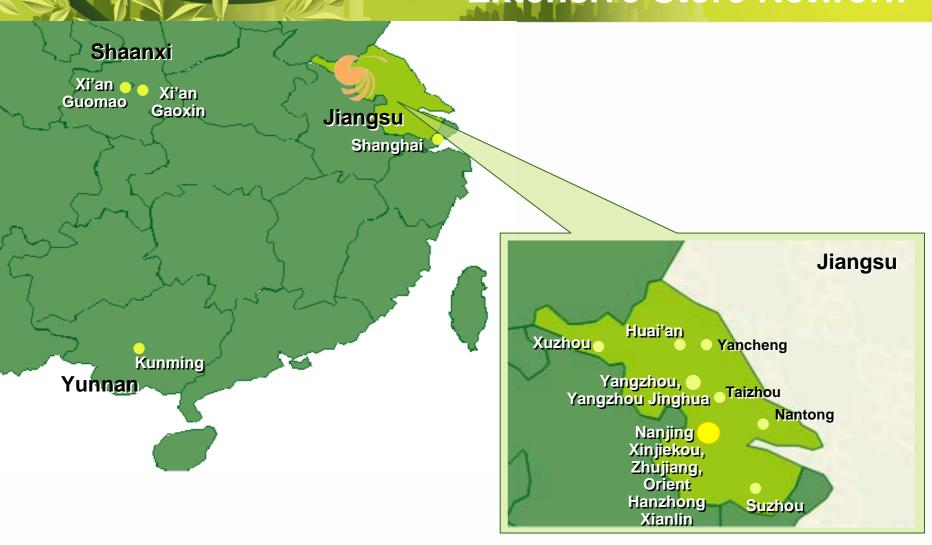
Growing Presence in the PRC

Including Nanjing Orient Store, the Group's GFA has been increased to approx. 539,000 sq. m. by the end of 2009





Extensive Store Network





Rapidly Growing Store Sales

The leading stylish premium department store chain in second-tier cities, catering for the high-end retail market

	NJ Xinjiekou	Nantong	Yangzhou	Suzhou	Xuzhou	Xi'an Guomao	Xi'an Gaoxin	Taizhou	Kunming	NJ Zhujiang	Huai'an	Yancheng	Yangzhou Jinghua	SH	NJ Hanzhong	NJ Xianlin
Years into operation (1)		9 Years	8 Years	7 Years	6 Years	4 Years	3.5 Years	3 Years	2.5 Years	2 Years	1 Year	1 Year	Since Apr 09	Since May 09	Since Jul 09	Since Dec 09
09 sales (RMB' M)	2,834	251	1,085	276	1,234	83	570	450	239	243	216	300	93	231	72	6
09 sales growth (%)	8.6%	-4.2%	13.6%	19.2%	21.3%	3.4%	53.8%	40.1%	46.9%	41.8%	NA	NA	NA	NA	NA	NA
Operating Area (sq.m.)	25,034	5,711	28,609	12,089	37,183	6,923	20,455	33,273	24,158	23,961	30,859	33,750	19,173	15,229	10,887	16,800

(1) As at 31 December 2009

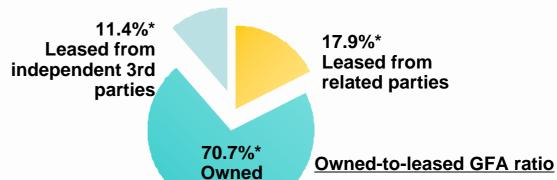




13

Self Owned Properties

Self owned properties in prime locations account for 70.7% of our GFA



* As a percentage of total GFA (sq. m.) as at 31 December 2009

Store (in operation)	Owned / leased	GFA (sq. m.)		
Nanjing Xinjiekou	Owned	33,447		
Nantong	Owned	8,795		
Yangzhou	Owned / leased	37,562 / 3,450		
Suzhou	Leased	14,960		
Xuzhou	Owned	51,266		
Xi'an Guomao	Leased	10,029		
Xi'an Gaoxin	Owned	27,287		
Taizhou	Owned	58,374		

Store (in operation)	Owned / leased	GFA (sq. m.)
Kunming	Owned	33,702
Nanjing Zhujiang	Leased	33,578
Huai'an	Owned	49,689
Yancheng	Owned	62,000
Yangzhou 2	Leased	29,598
Shanghai	Leased	21,306
Nanjing Hanzhong	Leased	12,462
Nanjing Xianlin	Leased	24,440

Total 511,945

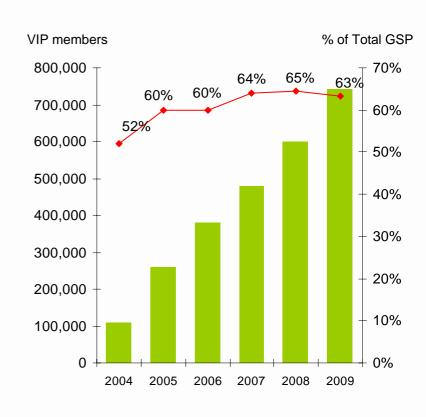


A Broad VIP Customer Base

A broad and growing VIP customer base has continued to strengthen customer loyalty to pave way for long term growth

- 743,000 members*
- VIP consumption accounted for 63.2% of total GSP in 2009
- 3 classes: Platinum, Gold and Silver
- Application and renewal based on spending
- Bonus awards, exclusive benefits

Purchases by VIP members

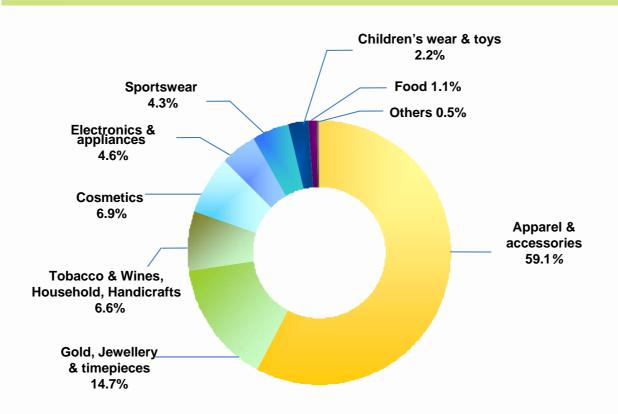


^{*} As at 31 December 2009

Merchandise Offering

Offer a wide range of mid to high-end merchandise to meet the "one-stop shopping" needs of our customers

Merchandise Mix in 2009







Operating and Growth Strategy

Operating Strategy

- Effective adjustment of brand portfolio and promotional campaigns to boost sales
- Self-owned property or long-term leases to immune the Group from rental inflation and enjoy the upside of owned properties' appreciation
- Implement effective cost control, optimize operation flow, enhance overall efficiency and management standard

Growth Strategy

- To double our GFA in the coming three years
- Expanding into Jiangsu's neighboring provinces such as Anhui
- Merger and acquisition of companies that provides attractive returns



Upcoming new stores

Upcoming store GFA (sq. m.)	Owned / leased	2010	2011	2012
Huaibei, Anhui	Leased	29,133		
Heifei, Anhui	Leased	75,600		
Yancheng Additional	Owned	19,476		
Suqian, Jiangsu	Owned		67,000	
Jiangning, Nanjing	Owned		50,000	
Hexi, Nanjing	Owned		70,000	
Kunshang, Jiangsu	Owned		50,000	
Kunming II, Yunnan	Leased		39,000	
Liyang, Jiangsu	Owned			50,000
Danyang, Jiangsu	Leased			50,000
Lianyungang, Jiangsu	Owned			40,000
Xinjiekou II, Nanjing	Owned			50,000
Changzhou, Jiangsu	Owned			80,000
Total	2009: 511,945	124,209	276,000	270,000







Financial highlights

10 financial highlights

- Achieved over 30% GSP growth
- Over 20% SSSG
- Maintained stable gross profit margin



Our Mission







"To be the leading premium department store chain in the PRC"





Disclaimer

- The material in this document is a presentation of general background information about the Company's activities at the date of the presentation. It is information given in summary form and does not purport to be complete. It is not intended to be relied upon as advice to potential investors. This presentation may not be reproduced or redistributed to any other person and you agree to keep the contents herein confidential. No representation or warranty, express or implied is made and no reliance should be placed on the accuracy, fairness or completeness of the information presented herein.
- These documents are not an offer of securities for sale inside or outside of the United States. Securities may not be offered or sold in the United States unless they are registered or exempt from registration. Any offering of securities to be made in the United States will be made by means of an offering circular that may be obtained from the Bank. Such offering circular will contain detailed information about the company and its management, as well as the Company's financial statements.
- This document may not be copied or otherwise reproduced and may not be distributed in the United States or to U.S. persons, or in Canada or Japan.